

ŝ S

2 Public Restrooms 1/4" = 1'-0"



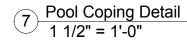
2. THE POOL DRAWINGS & RELATED SPECS. ARE TO BE CONSIDERED AS MINIMUM REQUIREMENTS. THE G.C. & POOL CONTRACTOR ARE RESPONSIBLE FOR THE IMPLEMENTATION OF ALL APPLICABLE CODES ASSOCIATED WITH THE CONSTRUCTION TECHNIQUE OF THE POOL AREA & THE POOL EQUIPMENT ROOM.

4. AN EMERGENCY HOUSE PHONE MUST BE PROVIDED AT THE POOL. IT MUST BE IN A WEATHER TIGHT ENCLOSURE. WHEN THE RECEIVER IS LIFTED, THE PHONE MUST AUTOMATICALLY DIAL THE FRONT DESK. THE TOP OF THE PHONE MUST BE MOUNTED NO HIGHER THAN 48" FROM THE FLOOR.

7. THE 2010 ADA STANDARDS REQUIRE THAT ALL POOLS OFFER ONE OR MORE ACCESSIBLE MEANS OF ENTRY (AS DEFINED BY THE 2010 ADA STANDARDS) FOR DISABLED GUESTS, DEPENDING ON THE SIZE OF THE POOL. TO THE EXTENT A POOL LIFT IS PROVIDED TO SATISFY THIS REQUIREMENT, THE LIFT MUST BE OPERABLE BY THE GUEST WITHOUT ASSISTANCE. REFER TO 2010 ADA STANDARDS FOR ALL NEW REQUIREMENTS. SUBMIT LOCATION OF POOL LIFT AT THE POOL AND SHOW THE REQUIRED MANEUVERING CLEARANCES.

COMPLETE LIST.

11. SUBMIT POOL DESIGN DRAWINGS SHOWING THE FURNISHINGS, FINISH SELECTIONS AND SPECIFICATIONS PRIOR TO INSTALLATION. POOL DECK MUST BE DECORATIVELY SURFACED WITH A FINISH THAT PROVIDES A MINIMUM COEFFICIENT OF FRICTION, WET & DRY, OF 0.6. DECK FINISH MAY BE CERAMIC/PORCELAIN TILE, PATTERNED SYNTHETIC CEMENT TOPPING OR A DECORATIVELY PATTERNED AND SEALED CONCRETE SURFACE.



1. HANDRAIL AND LADDER SHALL BE 1 1/2" DIA. STAINLESS STEEL.

3. DRAINAGE FOR THE DECK AREA MUST BE PROVIDED BY TRENCH DRAIN OR SLOPING DECK TOWARDS LANDSCAPED AREA. CONTRACTOR TO PROVIDE TWO POOL DRAINS.

5. GENERAL CONTRACTOR TO PROVIDE UNDERWATER LIGHTS AND CONNECTIONS TO POOL DRAINS.

6. PROVIDE PROFESSIONALLY DESIGNED AND MANUFACTURED INTERNATIONAL NO DIVING EMBLEM AND DEPTH MARKINGS AS DESCRIBED BELOW. (PAINTED DEPTH MARKINGS ARE NOT PERMITTED)

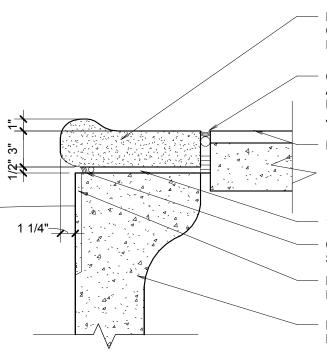
-DEPTH MARKINGS: DEPTH MUST BE CLEARLY SHOWN ON BOTH THE TOP AND SIDE (ABOVE THE WATER LINE) OF THE SWIMMING POOL COPING. DEPTH MARKINGS MUST BE COMMERCIAL GRADE AND INDICATE BOTH FEET AND METERS ON THE TOP OF THE POOL COPING AND FEET ON THE SIDE OF THE POOL COPING. PAINTED DEPTH MARKINGS ARE NOT PERMITTED; SLIP PROOF TILES ARE REQUIRED.

-NO DIVING: COMMERCIAL GRADE "NO DIVING" AND THE INTERNATIONAL SYMBOL MUST BE DISPLAYED ON THE TOP SIDE OF THE POOL COPING NEAR THE DEPTH MARKINGS. THE WORDS AND SYMBOL MUST BE DISPLAYED IN CONTRASTING COLORS TO THE BACKGROUND.

8. PROVIDE THE REQUIRED POOL ACCESSORIES INCLUDING: SHEPHERD'S HOOK, RING, ROPE, ETC. SEE BRAND STANDARDS FOR

9. PROVIDE THE REQUIRED SIGNAGE AND COORDINATE WITH THE HOTEL'S OVERALL SIGNAGE PACKAGE. PERMANENTLY INSTALLED "POOL RULES" AND "HOURS OF OPERATION" SIGNAGE IS REQUIRED.

10. RECOMMEND A MAXIMUM POOL DEPTH OF 5'-0". FLOATER LINES ARE REQUIRED AT EITHER THE 5'-0" DEPTH LINE IN POOLS DEEPER THAN 5'-0" OR ALTERNATELY 1'-0" BEFORE THE POINT WHERE THE SWIMMING POOL SLOPES TOWARDS THE DEEP END.



PRECAST CONCRETE COPING WITH NON-SLIP FINISH

CONTINUOUS BACKER ROD AND SEALANT OVER REMOLDED EXPANSION JOINT FINISHED DECK

1/2" GROUT BED - CONT BACKER ROD AND SEALANT DECORATIVE TILE BORDER-FULL PERIMETER

POOL WALL-DETAIL BY POOL SUBCONTRACTOR M I S H R A

ARCHITECTURE PLLC

6800 S Creek Rd, Charlotte, NC 28277 Ph: (704) 625-6554 Fax: (704) 919-5822 EMAIL:ashish@mishraarch.com WEB: www.mishraarch.com


<u>CIVIL:</u> Benchmark Engineering and Surveying 101 Highpointe Court, Suite B Brandon, MS 39042 Phone: (601) 591-1077 Fax: (601) 591-0177 Email:mikebes@bellsouth.net

STRUCTURAL: WGPM, Inc. 11220 Elm Lane, Suite 201 Charlotte, NC 28277 Phone: (704) 542-7199 Fax: (704) 542-7195 Email: lwright@wgpminc.com

<u>MEP:</u> Allied Consulting Engineers 2905-D Queen City Drive Charlotte, NC 28208 Phone: (704) 399-3943 Email: asoler@allied-engineers.com

REVISIONS				
No.	Date	Description		

Information contained on this drawing and in all digital files associated is authorized for use on the project named herein only and is the property of MISHRA ARCHITECTURE PLLC and may not be reproduced in any manner without express written or verbal permission from authorized individuals. Original drawing is 24"x36" and scales are as indicated.@2013 MISHRA ARCHITECTURE PLLC



KEY PLAN

Shiva Southaven Inc.

Holiday Inn Express & Suites

Lot 16 (Rev Lot 3) Southcrest Pkwy. Southcrest Subdivision Southaven, MS 38671

Drawing Title Pool, Restrooms and Elevator

Phase Construction Documents				
			& Suites	
Project No.	14-081	Sheet No.	-	
Prepared by	Author	A522	Fxnress	
Checked by C	hecker	AJZZ		
Date Feb. 2	7, 2015		>e	

Review