

2905-D Queen City Dr. Charlotte, NC 28208 P: (704) 399-3943 F: (704) 394-5648 www.allied-engineers.com Allied #14417

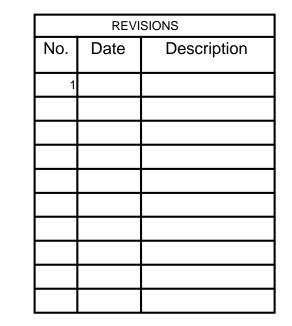


6800 S Creek Rd, Charlotte, NC 28277 Ph: (704) 625-6554 Fax: (704) 919-5822 EMAIL:ashish@mishraarch.com WEB: www.mishraarch.com


CIVIL:
Benchmark Engineering and Surveying
101 Highpointe Court, Suite B
Brandon, MS 39042
Phone: (601) 591-1077
Fax: (601) 591-0177 Email:mikebes@bellsouth.net

STRUCTURAL: WGPM, Inc. 11220 Elm Lane, Suite 201 Charlotte, NC 28277 Phone: (704) 542-7199 Fax: (704) 542-7195 Email: lwright@wgpminc.com

MEP:
Allied Consulting Engineers
2905-D Queen City Drive
Charlotte, NC 28208
Phone: (704) 399-3943
Email: asoler@allied-engineers.com



Information contained on this drawing and in all digital files associated is authorized for use on the project named herein only and is the property of MISHRA ARCHITECTURE PLLC and may not be reproduced in any manner without express written or verbal permission from authorized individuals. Original drawing is 24"x36" and scales are as indicated. © 2013 MISHRA ARCHITECTURE PLLC



KEY PLAN

Shiva Southaven

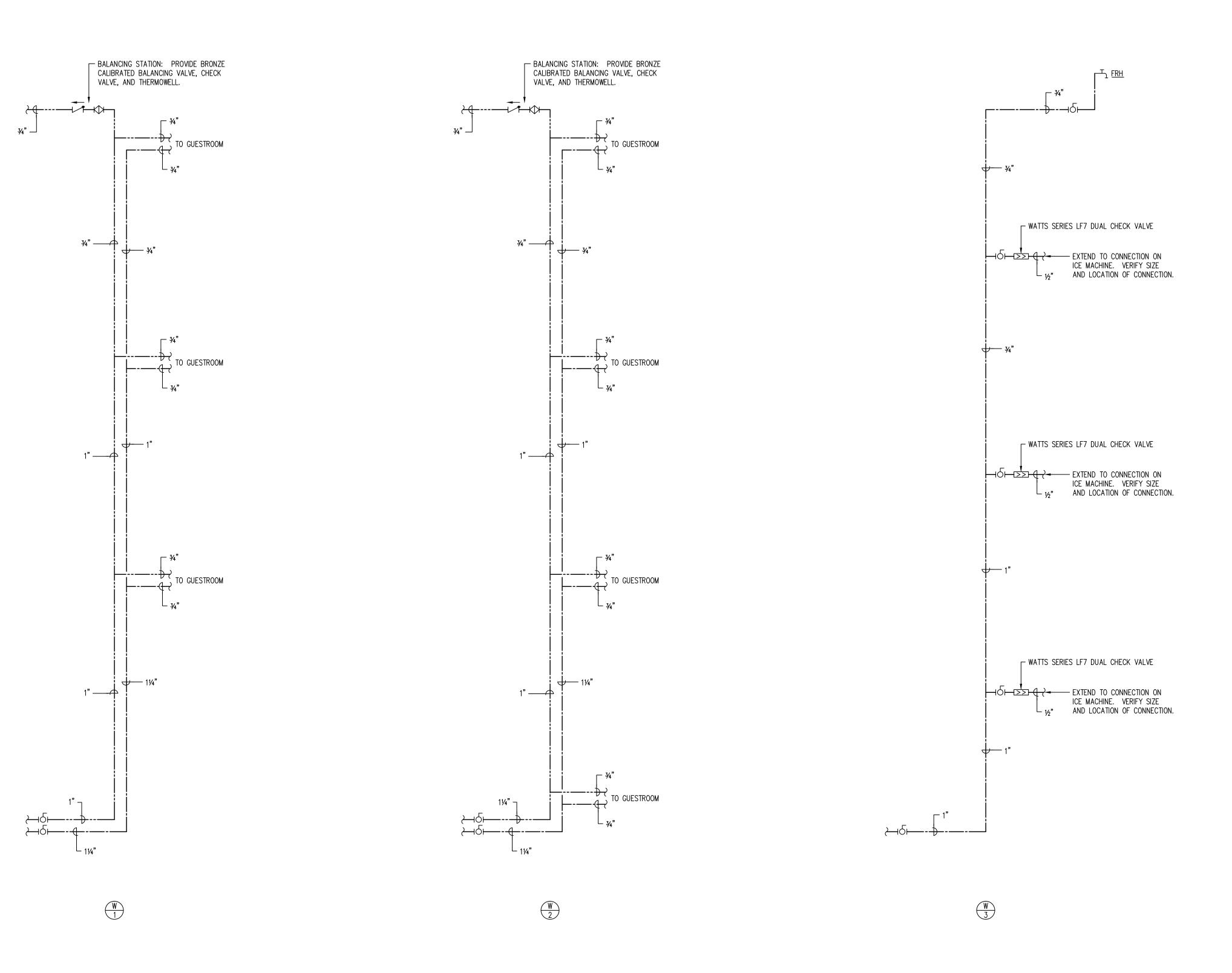
Holiday Inn Express & Suites

Lot 16 (Rev Lot 3) Southcrest Pkwy. Southcrest Subdivision Southaven, MS 38671

Plumbing Riser Diagrams Water

14-081

Construction Documents Checked by Date Feb. 27, 2015



SEE ENLARGED TYPICAL GUEST ROOM PLANS ON SHEETS P203 AND P204 FOR PIPING IN GUEST ROOMS.

SEE FIRST FLOOR PLAN ON SHEET P101 AND FOURTH FLOOR PLAN ON SHEET P104 FOR CONTINUATION OF ALL RISERS ON FIRST FLOOR AND FOURTH FLOOR.

ALL RISER DIAGRAMS ARE SCHEMATIC AND ARE NOT TO SCALE. PROVIDE OFFSETS AS NECESSARY BETWEEN FLOORS.